SM S1 Terrace Heating io

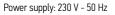
Commissioning using a local control (1W transmitter)

io-homecontrol receiver integrated in a terrace heater

1 Switch on the power supply



Power on





2 Take control of the receiver





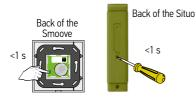


...and off

Press at the same time until

...the heater goes on...

3 Programming the transmitter



Press briefly the PROG button until...



...the heater goes on...



...and off



Automatic cut-off function.

The receiver will switch off automatically after the chosen time

1 Switch on the power supply



Power on

2 Activating / deactivating of the automatic cut-off



1

Heating SLIM receiver io / SM S1 Terrace Heating io

Setting the operating time

Open the setting mode 1





Press simultaneous on both buttons



Press immediately and simultaneously again on the MY and DOWN buttons until...



...the heater goes on...



...and off

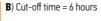
2 Choose the cut-off time

A) Cut-off time = 3 hours













Press briefly on the DOWN button

The heater goes on...

...and off

Press briefly on the MY button

The heater goes on...



C) Cut-off time = 12 hours







Press briefly on the The heater goes on... UP button

```
...and off
```

3 Confirm the settings





Press until...

...the heater aoes on...



